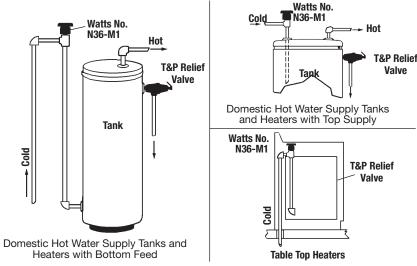
IS-N36-M1

Series N36-M1 and Series LFN36-M1

Installation Instructions for Water Service

Install No. N36-M1 in cold water supply line with or above the highest point in the tank.

No. N36-M1 must be installed vertically in an upright position as shown. No valve is to be placed between the relief valve and the tank. Illustrations show typical and correct positions. Valve opens on vacuum of not over ½" mercury column. Maximum working pressure: 200psi (13.8 bar). (Maximum steam working pressure: 15psi or 103 kPa.) Maximum temperature: 250°F (121°C).



Caution: Not Suitable for Cross-Connection Control.

Limited Warranty: Watts Regulator Co. (the "Company") warrants each product to be free from defects in material and workmanship under normal usage for a period of one year from the date of original shipment. In the event of such defects within the warranty period, the Company will, at its option, replace or recondition the product without charge.

THE WARRANTY SET FORTH HEREIN IS GIVEN EXPRESSLY AND IS THE ONLY WARRANTY GIVEN BY THE COMPANY WITH RESPECT TO THE PRODUCT. THE COMPANY MAKES NO OTHER WARRANTIES, EXPRESS OR IMPLIED. THE COMPANY HEREBY SPECIFICALLY DISCLAIMS ALL OTHER WARRANTIES, EXPRESS OR IMPLIED, INCLUDING BUT NOT LIMITED TO THE IMPLIED WARRANTIES OF MERCHANTABILITY AND FITNESS FOR A PARTICULAR PURPOSE.

The remedy described in the first paragraph of this warranty shall constitute the sole and exclusive remedy for breach of warranty, and the Company shall not be responsible for any incidental, special or consequential damages, including without limitation, lost profits or the cost of repairing or replacing other property which is damaged if this product does not work properly, other costs resulting from labor charges, delays, vandalism, negligence, fouling caused by foreign material, damage from adverse water conditions, chemical, or any other circumstances over which the Company has no control. This warranty shall be invalidated by any abuse, misuse, misapplication, improper installation or improper maintenance or alteration of the product.

Some States do not allow limitations on how long an implied warranty lasts, and some States do not allow the exclusion or limitation of incidental or consequential damages. Therefore the above limitations may not apply to you. This Limited Warranty gives you specific legal rights, and you may have other rights that vary from State to State. You should consult applicable state laws to determine your rights. SO FAR AS IS CONSISTENT WITH APPLICABLE STATE LAW, ANY IMPLIED WARRANTIES THAT MAY NOT BE DISCLAIMED, INCLUDING THE IMPLIED WARRANTIES OF MERCHANTABILITY AND FITNESS FOR A PARTICULAR PURPOSE, ARE LIMITED IN DURATION TO ONE YEAR FROM THE DATE OF ORIGINAL SHIPMENT.

CALIFORNIA PROPOSITION 65 WARNING

WARNING: This product contains chemicals known to the State of California to cause cancer and birth defects or other reproductive harm. (California law requires this warning to be given to customers in the State of California.)

For more information: www.watts.com/prop65



For Low Pressure Steam Service

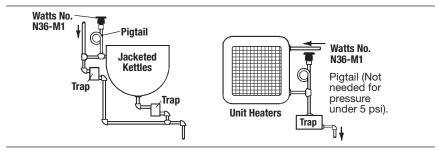
Note: When used for Steam Service, BE SURE to use pigtail to prevent live steam from damaging No. N36-M1.

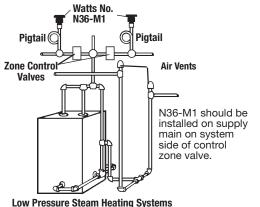
Maximum Steam Pressure:

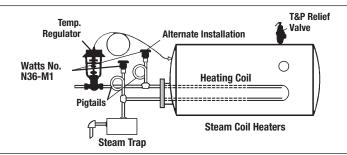
15psi (103.4 kPa).

Maximum Temperature:

250°F (121°C).









Water Safety & Flow Control Products

USA: 815 Chestnut St., No. Andover, MA 01845-6098; www.watts.com

Canada: 5435 North Service Rd., Burlington, ONT. L7L 5H7; www.wattscanada.ca

IS-N36-M1 0914 EDP# 1910930 © Watts 2009

For Low Pressure Steam Service

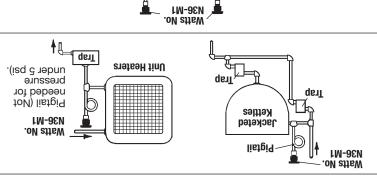
I've steam from damaging No. N36-M1. Note: When used for Steam Service, BE SURE to use pigtail to prevent

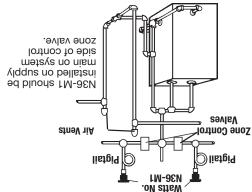
Maximum Steam Pressure:

15psi (103.4 KPa).

Maximum Temperature:

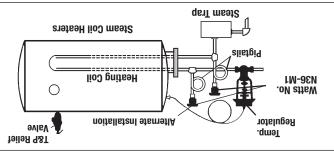
520°F (121°C).





Low Pressure Steam Heating Systems

EDb# 1010030



STIAW

14-95N-SI

Sanada: 5435 North Service Rd., Burlington, ONT. L7L 5H7; www.wattscanada.ca

USA: 815 Chestnut St., No. Andover, MA 01845-6098; www.watts.com

© Watts 2009

STIAWI

1M-98N-SI

Series LFN36-M1 Series N36-M1 and

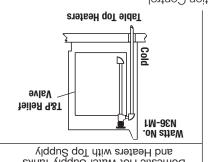
Installation Instructions for Water Service

Install No. N36-M1 in cold water supply line with or above the highest point in the tank.

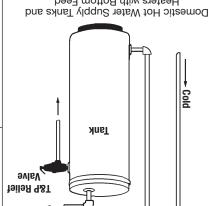
is to be placed between the relief valve and the tank. Illustrations show typical No. N36-M1 must be installed vertically in an upright position as shown. No valve

15psi or 103 kPa.) Maximum temperature: 250°F (121°C). Maximum working pressure: 200psi (13.8 bar). (Maximum steam working pressure: and correct positions. Valve opens on vacuum of not over $rac{1}{N}$ " mercury column.

 \Box Valve **T&P Relief** 1M-9EN Watts No. **Tank** and Heaters with Top Supply Domestic Hot Water Supply Tanks Japk Valve **T&P Relief T&P Relief** 10H 1M-9EN 10H ←--Watts No. ™-85N Watts No.







Caution: Not Suitable for Cross-Connection Control. Heaters with Bottom Feed

ALL OTHER WARRANTIES, EXPRESS OR IMPLIED, INCLUDING BUT NOT LIMITED TO THE IMPLIED WARRANTIES OF MERCHANTABILITY PRODUCT. THE COMPANY MAKES NO OTHER WARRANTIES, EXPRESS OR IMPLIED. THE COMPANY HEREBY SPECIFICALLY DISCLAIMS THE WARRANTY SET FORTH HEREIN IS GIVEN EXPRESSLY AND IS THE ONLY WARRANTY GIVEN BY THE COMPANY WITH RESPECT TO THE

The remedy described in the first paragraph of this warranty shall constitute the sole and exclusive remedy for breach of warranty, and the

normal usage for a period of one year from the date of original shipment. In the event of such defects within the warranty period, the Company Limited Warranty: Watts Regulator Co. (the "Company") warrants each product to be free from defects in material and workmanship under

maintenance or alteration of the product. which the Company has no control. This warranty shall be invalidated by any abuse, misuse, misapplication, improper installation or improper vandalism, negligence, fouling caused by foreign material, damage from adverse water conditions, chemical, or any other circumstances over repairing or replacing other property which is damaged if this product does not work properly, other costs resulting from labor charges, delays, Company shall not be responsible for any incidental, special or consequential damages, including without limitation, lost profits or the cost of

IMPLIED WARRANTIES OF MERCHANTABILITY AND FITNESS FOR A PARTICULAR PURPOSE, ARE LIMITED IN DURATION TO ONE YEAR FAR AS IS CONSISTENT WITH APPLICABLE STATE LAW, BNY IMPLIED WARRANTIES THAT MAY NOT BE DISCLAIMED, INCLUDING THE rights, and you may have other rights that vary from State. You should consult applicable state laws to determine your rights. 50 incidental or consequential damages. Therefore the above limitations may not apply to you. This Limited Warranty gives you specific legal Some States do not allow limitations on how long an implied warranty lasts, and some States do not allow the exclusion or limitation of

FROM THE DATE OF ORIGINAL SHIPMENT.

will, at its option, replace of recondition the product without charge.

CALIFORNIA PROPOSITION 65 WARNING

For more information: www.watts.com/prop65 to customers in the State of California.) (California law requires this warning to be given and birth defects or other reproductive harm. known to the State of California to cause cancer WARNING: This product contains chemicals